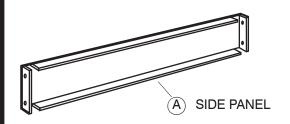
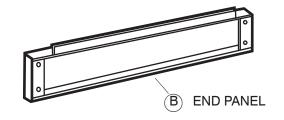


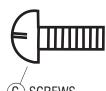
## **Steel Flat File Cabinet Base**

MODEL NUM- 4995 4999 BERS 4997

## **ASSEMBLY INSTRUCTIONS**



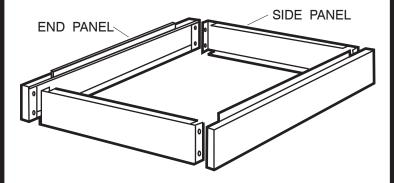




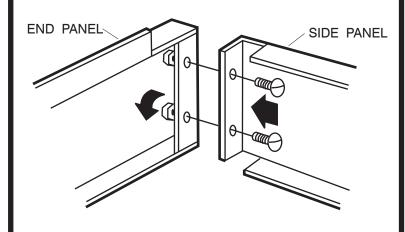




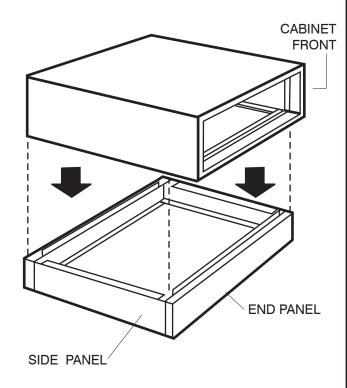
PARTS LIST					
LETTER CODE	DESCRIPTION	QTY.		PART NO.	
(A)	Side Panel	2	4995-01	4997-01	4999-01
B	End Panel	2	4995-02	4997-02	4999-02
(C)	Screw	8	4995-23		
(D)	Hex Nut	8	4995-24		



- Place panels as shown above.
- 2 Align holes, insert screws. Attach nuts and tighten. Repeat for other corners.



With drawers removed, lower cabinet onto base until it locks in place.



For questions or concerns, please call

Safco Consumer Hot Line 1-800-664-0042

available Monday-Friday 8:00 AM to 4:30 PM (Central Time) (English-speaking operators)